ProcessCalibrator Model CPH6000

WIKA data sheet CT 15.01











Applications

- Calibration service companies/service industry
- Maintenance facilities
- Measurement and control laboratories
- Quality assurance

Special features

- Digital indicator with easily interchangeable reference pressure sensors (sensor can also be attached externally)
- Measuring ranges from 0 ... 250 mbar to 0 ... 8,000 bar (0 ... 4 psi bis 0 ... 116,000 psi)
- Accuracy: 0.025 % (incl. calibration certificate)
- Calibration and pressure-switch test functions
- Software and complete service cases (incl. pumps) available

for further approvals see page 4



ProcessCalibrator model CPH6000

Description

Handling

For a solution that always matches the application, there are many pressure sensors to choose from, with accuracies of up to 0.025 % and measuring ranges up to 8,000 bar (116.000 psi), which can be interchanged quickly and without tools. In addition to being fixed to the instrument, the reference pressure sensor can, optionally, be used externally via an approx. 1.2 m (4 ft) long connecting cable. If the reference pressure sensor on the instrument is changed, then the digital indicator will recognise the new measuring range and so this saves the operator from having to configure it via the menu.

Functionality

In the setup menu there are 3 operating modes to choose from:

MEASURING, CALIBRATION and PRESSURE SWITCH-TEST. In the CALIBRATION and PRESSURE SWITCH-TEST modes, a menu assistant supports the user during each operation and records, for example, the calibration data from several calibrations or automatically calculates the switch hysteresis. To power the test item and to read its measurement signals, there are electrical inputs and outputs which are protected from adverse conditions in the field by captive protection caps.

Software

For the evaluation and documentation of the calibration data stored in the CPH6000, WIKA-CAL calibration software is available. Using this software, the data is automatically transferred into a printable calibration certificate. Furthermore, WIKA-CAL also offers, over and above PC-supported calibration, the management of the calibration and instrument data in an SQL database. For data transfer, an RS-232 and a USB interface are available.

Complete test and service cases

For maintenance and service applications, various service case systems are available. These include service cases with or without pressure generation, charger, test-cable set, adapter, etc.

Certified accuracy

For each reference pressure sensor, the accuracy is certified by a factory calibration certificate which accompanies the instrument. On request, we can provide a DKD/DAkkS calibration certificate for this instrument.

WIKA data sheet CT 15.01 \cdot 01/2016

Page 1 of 11



Specifications

Sensor technology	1 refer	1 reference pressure sensor (interchangeable without tools) ¹⁾ ; optional: external operation via 1.2 m (4 ft) cable							
Measuring range	bar	0 0.25	0 0.4	0 0.6	0 1	0 1.6	0 2.5	0 4	
Burst pressure		2.4 bar	2.4 bar	4.8 bar	6 bar	12 bar	12	20.5	
Measuring range		0 6	0 10	0 16	0 25	0 40	0 60	0 100	
Burst pressure		40	42	96	96	96	550	800	
Measuring range		0 160	0 250	0 400	0 600	0 1,000			
Burst pressure		1,000	1,200	1,700	2,400	3,000			
Accuracy of the measuring chain		0.025 % FS ²⁾							
Measuring range	bar	0 1,600	0 2,500	0 4,000	0 5,000	0 6,000	0 7,000	0 8,000	
Burst pressure		4,000	6,000	8,000	10,000	11,000	11,000	12,000	
Accuracy of the measuring chain		0.1 % FS ²⁾	0.1 % FS ²⁾				0.15 % FS ²⁾		
Overpressure limit (dependent on the measuring range)	3 times; < 25 bar 2 times; > 25 bar ≤ 600 bar 1.5 times; > 600 bar ≤ 2,500 bar 1.2 times; > 2,500 bar								
Measuring range	psi	0 4	0 6	0 10	0 14.5	0 25	0 40	0 60	
Burst pressure		25	30	60	75	150	175	297	
Measuring range		0 90	0 145	0 250	0 360	0 580	0 870	0 1,450	
Burst pressure		580	609	1.392	1.390	1,390	7,980	11,600	
Measuring range		0 2,320	0 3,630	0 5,800	0 8,700	0 14,500	. 14,500		
Burst pressure		14,500	17,400	24,660	34,800	43,500	500		
Accuracy of the measuring chain		0.025 % FS ²⁾							
Measuring range	psi	0 23,200	0 36,200	0 58,000	0 72,500	0 87,000	0 101,000	0 116,00	
Burst pressure		58,000	87,000	116,000	145,000	159,000	116,000	116,000	
Accuracy of the measuring chain		0.1 % FS ²⁾					0.15 % FS ²⁾		
Overpressure limit (dependent on the measuring range)	3 times; < 360 psi 2 times; > 360 psi ≤ 8,700 psi 1.5 times; > 8,700 psi ≤ 36,260 psi 1.2 times; > 36,260 psi								
Types of pressure	Relative pressure, {absolute pressure measuring ranges from 0 25 bar abs. (0 360 psi abs.) and vacuum measuring ranges from -1 +39 bar (-14.5 550 psi)}								

- Items in curved brackets are optional extras for an additional price.
 Up to 10 reference pressure sensors can be supported on each instrument (up to 10 calibration data sets).
 Calibrated at 23 °C (74 °F) and in vertical mounting position, pressure connection facing downwards.

Digital indicator model CPH6000		
Display		
Display	Large TFT colour screen for the display of reference and test signals and additional information	
Display resolution	up to 6 digits; adjustable	
Pressure units	mbar, bar, psi, Pa, hPa, kPa, MPa, mmHg, cmHg, inHg, mmH $_2$ O, cmH $_2$ O, mH $_2$ O, inH $_2$ O, kg/cm 2 and a customer-specific unit (freely selectable dependant on measuring range)	
Functions		
Operating mode	MEASURING, CALIBRATION and SWITCH-TEST	
Functions	MEASURING, CALIBRATION and SWITCH-TEST Min/Max memory, Tare, Min/Max alarm (audible/visual), filter (running average), zero-point adjustment, PowerSave function	

Digital indicator model CPH60	
Measuring rate	2 values/s
Menu languages	English, German, Spanish, French, Italian, Russian (settable)
CALIBRATE function	English, Gorman, Opanish, Frontin, Rahan, Frostan (Gordans)
Memory capacity	up to 16 test items
Test points/test item	up to 32 comparison points
SWITCH-TEST function	up to 02 domparison points
Switch points	Determination of the switch point and automatic calculation of the hysteresis
Measuring input, voltage 3)	Determination of the switch point and automatic calculation of the hysteresis
Measuring range	DC 0 1 V; DC 0 2 V; DC 0 5 V; DC 0 10 V
Resolution	up to 6 digits; adjustable
Accuracy	1.0 mV
Measuring input, current 3)	1.0 1110
Measuring range	0 20 mA; 4 20 mA
Resolution	up to 6 digits; adjustable
Accuracy	5.0 μA
Output	3.0 μΑ
Voltage supply	DC 24 V [load: max. 50 mA; min 20 mA] (can be activated via menu)
Power supply	DC 24 V [load. max. 50 ma, min 20 ma] (can be activated via menu)
Supply	Internal Lithium-Ion rechargeable battery (charging time: < 6 h)
Battery life	approx. 20 hours of operation
Permissible ambient conditions	0 50 00 (00 400 05)
Operating temperature	0 50 °C (32 122 °F)
Storage temperature	-20 +70 °C (-4 +158 °F)
Relative humidity	0 85 % r. h. (non-condensing)
Communication	
Interface	RS-232 and USB
Case	
Material	impact-resistant ABS plastic, membrane keypad, transparent screen
Ingress protection	IP54 (with protection caps closed)
Dimensions	see technical drawing
Weight	approx. 850 g (1.87 lbs.)

 $^{{\}it 3)} \quad {\it Factory calibration certificate (optional: DKD/DAkkS calibration certificate)}.$

Reference pressure sensor model CPT6000			
Pressure connection	\leq 1,000 bar (\leq 14,500 psi): G $\frac{1}{2}$ B; {various connection adapters on request} > 1,000 bar (> 14,500 psi): M16 x 1.5 female, with sealing cone		
Material			
Wetted parts	Stainless steel (with measuring ranges > 25 bar \leq 1,000 bar (> 360 \leq 14.500 psi) Elgiloy [®] in addition)		
Internal transmission fluid	Synthetic oil (only for measuring ranges up to 25 bar (360 psi)) {Halocarbon oil for oxygen variants} 4)		
Sensor specifications			
Accuracy per year	≤ 0.025 % FS (only with CPH6000)		
Compensated range	0 50 °C (32 122 °F)		
Permissible ambient conditions			
Medium temperature 1)	-20 +80 °C ⁴⁾ (-4 +176 °F)		
Operating temperature	-20 +80 °C (-4 +176 °F)		
Storage temperature	-40 +85 °C ⁴⁾ (-40 +185 °F)		
Relative humidity	0 95 % r. h. (non-condensing)		

 $[\]label{eq:continuous} \{\} \quad \text{Items in curved brackets are optional extras for an additional price.}$ $4) \quad \text{For oxygen versions, the medium temperature must not exceed 60 °C (140 °F).}$

Reference pressure sensor model CPT6000			
Case			
Material	Stainless steel		
Connection to the CPH6000	Option: external operation via 1.2 m (4 ft) connection cable (plug-and-play)		
Ingress protection	IP65 (with cable connected)		
Dimensions	see technical drawing		
Weight	approx. 230 g (0.5 lbs.)		

Approvals

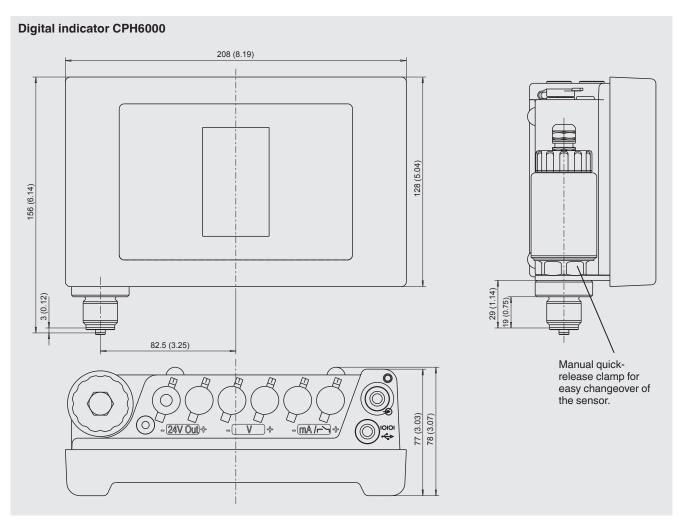
Logo	Description	Country
C€	EC declaration of conformity for CPH6000 EMC directive 2004/108/EC EN 61326-1:2006 emission (group 1, class B) and interference immunity (portable measuring equipment)	European Community
C€	EC declaration of conformity for CPT6000 ■ EMC directive 2004/108/EC EN 61326-1:2006 emission (group 1, class B) and interference immunity (industrial application) ■ Pressure equipment directive 97/23/EC PS > 200 bar, module A, pressure accessory	European Community
EAC	EAC for model CPH6000 ■ Pressure equipment directive ■ Electromagnetic compatibility ■ Low voltage directive	Eurasian Economic Community
EAC	EAC for model CPT6000 ■ Pressure equipment directive ■ Electromagnetic compatibility	Eurasian Economic Community
©	GOST Metrology/measurement technology	Russia
6	KazInMetr Metrology/measurement technology	Kazakhstan
-	MTSCHS Commissioning approval	Kazakhstan
(BelGIM Metrology/measurement technology	Belarus
	Uzstandard Metrology/measurement technology	Uzbekistan
-	CPA Metrology/measurement technology	China

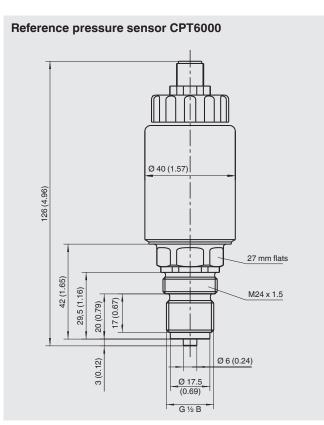
Certificates

Certificate	
Calibration 4)	Standard: 3.1 calibration certificate per DIN EN 10204 Option: DKD/DAkkS calibration certificate
Recommended recalibration interval	1 year (dependent on conditions of use)

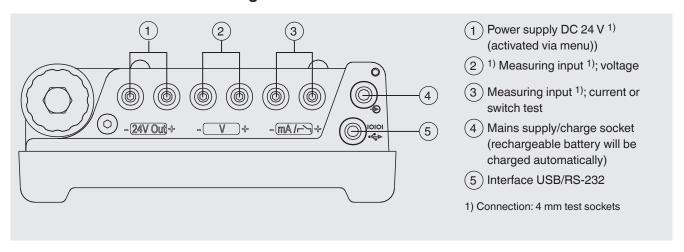
Approvals and certificates, see website

Dimensions in mm (in)

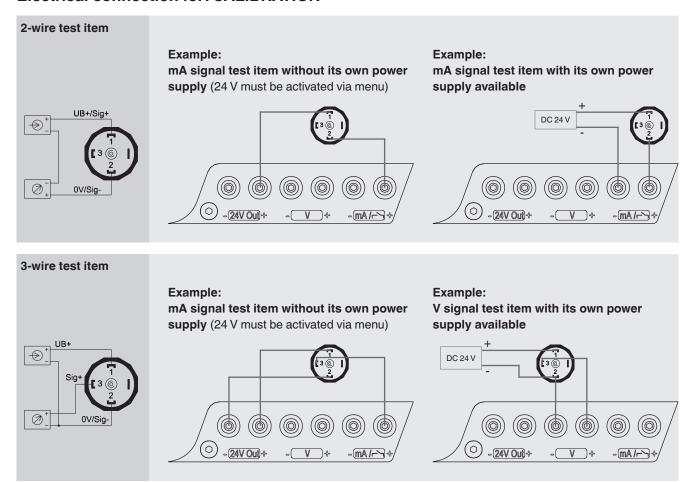




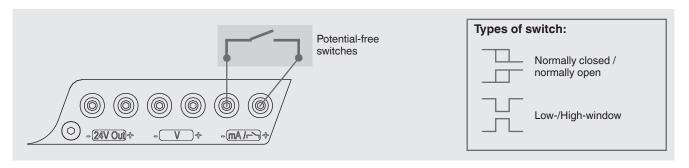
Electrical connections to the digital indicator




Electrical connection for: CALIBRATION



Electrical connection for: SWITCH-TEST

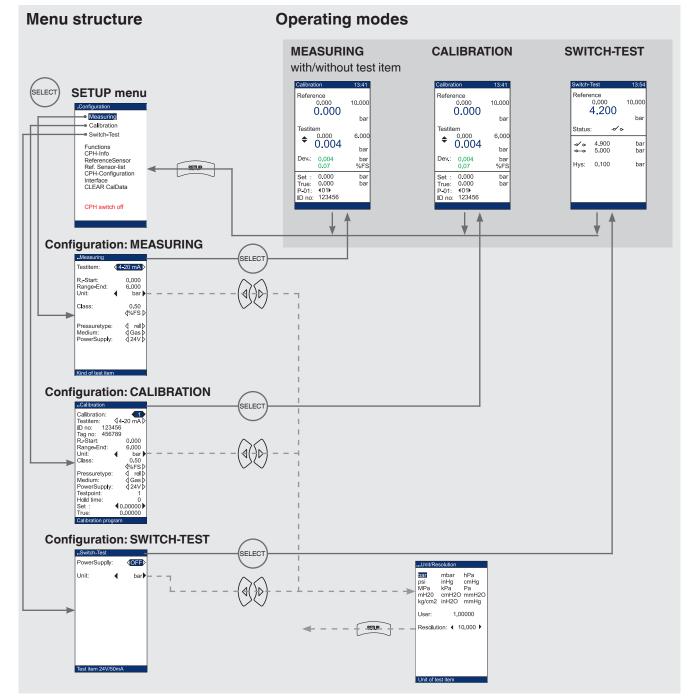


User interface



- 1 Setup menu
- 2 Selection and entry confirmation
- 3 One step back
- 4 Clear entry
- 5 Entry acknowledgment
- 6 Numeric keypad

Switch on via pressing any button. Switch off via menu item in main menu.



Operating modes: MEASURING, CALIBRATION and SWITCH-TEST

Operating mode: MEASURING



A) with fixed reference pressure sensor



with/without display of test item

Features

- Up to 6 display digits
- 15 pressure units + 1 programmable unit
- Programmable functions: Min/Max/Tare/Filter/Alarm/ Altitude correction
- The display of the test item measured value is also possible as an original electrical signal (mA/V)

Applications

- Measurement of operating/process pressures
- Comparative measurements with test items (power supply and display for the test item through the CPH6000)
- Maximum and Minimum memory (e.g. for leak testing)
- Alarm function for safety testing

Operating mode: CALIBRATION





A) Record calibration data



B) Record calibration data on a PC and print the calibration certificate

Features

- Calibration assistant
- Programmable altitude correction
- Recordable calibration temperature

Applications

- On-site calibration of pressure sensor and pressure measuring instruments (without PC)
- A calibration assistant guides you easily through the calibration (following DKD/DAkkS). With this, the data sets, including date and time, are recorded within the CPH6000. Prior to calibration, the calibration steps can be entered directly on the instrument or downloaded via WIKA-CAL software.

PC software available

WIKA-CAL calibration software for creating calibration certificates

Operating mode: SWITCH-TEST





With switch-test assistant

Features

- Switch-test assistant
- Automatic calculation of the hysteresis

Applications

- Convenient checking of pressure switches
- A pressure switch-test assistant conveniently guides the operator through the checking and automatic calculation of the switch hysteresis.

Complete test and service cases



Basic version

Calibration case with model CPH6000 ProcessCalibrator for pressures consisting of:

- Plastic service case with foam insert
- ProcessCalibrator model CPH6000
- Sensor cable for external operation of sensor
- Test-cable set with connection terminals
- Charger
- Interface cable
- Sealing set
- Spaces for several CPT6000 reference pressure sensors

Available measuring ranges see specifications.



Basic version incl. pneumatic pressure generation

Calibration case with model CPH6000 ProcessCalibrator and model CPP30 hand test pump for pressures -0.95 ... +35 bar (-14 ... 500 psi) consisting of:

- Transport case with model CPH6000 ProcessCalibrator
- Model CPP30 pneumatic hand test pump; -0.95 ... +35 bar (-14 ... 500 psi)
- Sensor cable for external operation of sensor
- Test-cable set with connection terminals
- Charger
- Interface cable
- Sealing set
- Spaces for several CPT6000 reference pressure sensors

Available measuring ranges see specifications.



Basic version incl. hydraulic pressure generation

Calibration case with model CPH6000 ProcessCalibrator and model CPP1000-L hand spindle pump for pressures up to 1,000 bar (14.500 psi) consisting of:

- Transport case with model CPH6000 ProcessCalibrator
- Model CPP1000-L hydraulic hand spindle pump up to 1,000 bar (14.500 psi)
- Sensor cable for external operation of sensor
- Test-cable set with connection terminals
- Charger
- Interface cable
- Sealing set
- Spaces for several CPT6000 reference pressure sensors

Available measuring ranges see specifications.

WIKA-CAL calibration software

Easy and fast creation of a high-quality calibration certificate

The WIKA-CAL calibration software is used for generating calibration certificates or logger protocols for pressure measuring instruments and is available as a demo version for a cost-free download.

A template helps the user and guides him through the creation process of a document.

In order to switch from the demo version to a full version of the respective template, a USB key with the template has to be purchased.

The pre-installed demo version automatically changes to the selected full version when the USB key is inserted and is available as long as the USB key is connected to the computer.

- Creation of calibration certificates for mechanical and electronic pressure measuring instruments
- A calibration assistant guides you through the calibration
- Automatic generation of the calibration steps
- Generation of 3.1 certificates per DIN EN 10204
- Creation of logger protocols
- User-friendly interface
- Languages: German, English, Italian and more due with software updates

For further information see data sheet CT 95.10



Calibration certificates can be created with the Cal-Template and logger protocols can be created with the Log-Template.



Cal Demo

Generation of calibration certificates limited to 2 measuring points, with automatic initiation of pressures via a pressure controller.



Cal Light

Generation of calibration certificates with no limitations on measuring points, without automatic initiation of pressures via a pressure controller.



Log Demo

Creation of data logger test reports, limited to 5 measured values.



Loa

Creation of data logger test reports without limiting the measured values.







Scope of delivery

- ProcessCalibrator model CPH6000
- Battery charger
- Test-cable set with various connection terminals
- 3.1 calibration certificate per EN 10204
- Choice of sensors

Options

- DKD/DAkkS certified accuracy
- Sensors for oxygen applications

Accessories

Connection adapters

- Various pressure adapters
- MINIMESS® quick-connect process connection system

Power supply

■ Battery charger

Connection cables

- Test-cable set with various connection terminals
- USB or RS-232 interface cable

Pressure generation

- Pneumatic test pumps
- Hydraulic test pumps

Test cases

■ Various calibration cases incl. pressure generation

Software

■ WIKA-CAL calibration software

Ordering information

CPH6000 / Ingress protection / Additional cable for reference pressure sensor / Software / Interface cable / Test pump / Transport case / Additional order information

CPT6000 / Operating pressure range / Unit / Measuring range / Accuracy / Process connection / Special design features / Type of certificate / Additional order information

© 2005 WIKA Alexander Wiegand SE & Co. KG, all rights reserved.

The specifications given in this document represent the state of engineering at the time of publishing. We reserve the right to make modifications to the specifications and materials.

WIKA data sheet CT 15.01 · 01/2016

Page 11 of 11



WIKA Alexander Wiegand SE & Co. KG Alexander-Wiegand-Straße 30

63911 Klingenberg/Germany Tel. +49 9372 132-0 Fax +49 9372 132-406

info@wika.de www.wika.de